

Mammoth Orthopedic Institute = 85 Sierra Park Road = Mammoth Lakes, CA 93546 = 760.924.4084

HARDWARE REMOVAL- ANKLE PLATES and SCREWS

ACTIVITY

- Crutches may help you balance for the first few days; however, you may put as much weight as comfortable on your leg.
- You may bend and straighten your knee as much as you like.
- Do not engage in prolonged periods of standing or walking over the first 7-10 days following surgery.
- Avoid long periods of sitting (without leg elevated) or long distance traveling for 2 weeks.

DRESSINGS & INCISIONS

- The first two days after surgery you can expect a small amount of red-tinged drainage on your dressings. This is normal.
- Please keep the dressing clean and dry; if you are going to shower/bathe, you must protect the dressing. You may not soak in a pool, lake, hot tub, or the ocean until 1 week after the sutures have been removed.
- You may remove the dressing 4 days after surgery (white cotton wrap, white gauze pads, yellow gauze tape).
- You may apply Band Aids® to the incisions or leave them open to air.
- Please do not use Bacitracin® or other ointments on the incisions.

PAIN & INFLAMMATION

- Ice Apply ice bags wrapped in a dry towel several times per day for 20 minutes for the first week and then as needed for pain relief and inflammation.
- **Compression** Use an ace wrap or the white stocking to decrease swelling. The compression should be worn for 5-7 days to prevent blood clots and decrease swelling in your ankle.
- Elevation Keep your foot elevated above your heart as much as possible for the first 3 to 4 days. Keep your leg elevated with a pillow under your calf or foot, NOT under the knee.
- Pain Medication- You have been given a prescription for pain control; please take as directed.
 - If you think you will require a refill on your medication, you **MUST** do so during our regular **weekday** office hours.
 - If you need additional pain medication you may take Tylenol 500-650mg every 4-6 hours. <u>Do not take more than 3grams</u> or 3000mg in a 24 hour period!
 - Common side effects of the pain medication are:
 - NAUSEA: To decrease nausea, take these medications with food.
 - DROWSINESS: Do not drive a car or operate machinery.
 - ITCHING: You may take Benadryl to alleviate any itching.
 - CONSTIPATION: To decrease constipation, use the stool softener provided (Docusate 250mg) or over-thecounter remedies (Mineral Oil, Milk of Magnesia, etc). Also avoid bananas, rice, apples, toast, or yogurt...as these foods can make you constipated. Getting up and moving around also helps with constipation and "waking up" your intestinal tract.
- Anti-inflammatory medications (Aleve, Ibuprofen, Naproxen, etc.) should not be taken for 2 weeks after surgery.

EMERGENCIES

0

- Please have someone stay with you for the first 24 hours after surgery
 - Please call the clinic or the orthopaedist on-call if:
 - Drainage from the incision soaks the dressings, expands, is foul-smelling; or your incisions are red, warm, and extremely painful
 - You develop a fever (>101.5°) or chills.
 - You experience leg or calf pain, leg swelling, or difficulty breathing.

FOLLOW-UP CARE

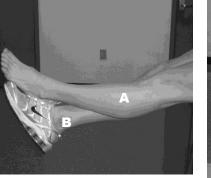
• Please schedule a follow-up visit for suture removal, and to review your surgery 10-14 days postoperatively.

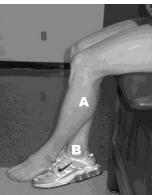
IF YOU HAVE ANY QUESTIONS OR CONCERNS, PLEASE FEEL FREE TO CALL THE OFFICE (760)924-4084.

EXERCISES – When you are comfortable and ready you may perform each exercise 2-3 times a day; it may help to take pain medication 20-30 minutes prior to the exercises and to apply ice after the exercises

•Flexion:

- 1. Sit in a chair
- 2. Place your unoperated leg (B) under the foot of your operated leg (A)
- 3. Gently allow the knee to bend with support from your unoperated leg (B)
- 4. When you reach your maximum bend, hold for 5 seconds
- 5. Perform 10-20 times in a row
- 6. **Goal = 90° of flexion** (bending) by 2 weeks after surgery



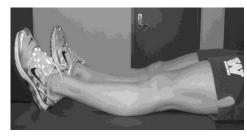


•Quadriceps Contractions:

- 1. Sit or lie on the floor with your operated leg straight
- 2. Place a towel roll under the knee
- 3. Tighten your thigh and hamstring muscles, causing you to press your knee downward into the towel roll
- 4. Hold this position for 10 seconds
- 5. Relax your thigh and hamstring muscles
- 6. Perform 2-3 sets of 10

•Straight Leg Raises:

- 1. Lie on the floor
- 2. Perform a quadriceps contraction (as stated in the above exercise)
- 3. Raise your foot about 6-12" off the floor
- 4. Slowly lower your leg back to the floor
- 5. Relax your thigh muscle
- 6. Perform 2-3 sets of 10





•Ankle Pumps:

- 1. Point toes downward and hold for 5 seconds
- 2. Point toes upward and hold for 5 seconds
- 3. Perform 2-3 sets of 10

